IEC Appliance Inlet C22, for very hot conditions 155°C, Screw-on or Snap-in Mounting, Front Side



Screw-on from front side Flange with countersunk holes black



Snap-in mounting from front side black

C22

155° C

Description

- Panel mount
- Snap-in or screw-on mounting, front side
- 1 Function:
- Appliance Inlet, Pin temperature 155 °C, Protection class I
- Safety of electrical appliances for household and similar purposes. Meets the requirements for appliances in unattended use. This includes the enhanced requirements of glow wire tests acc. to IEC 60695-2-11 or -12 & -13.
- Solder / Quick Connect / Screw Terminals

See below:

Approvals and Compliances

References

Alternative: version with line filter C22F

Weblinks

pdf data sheet, html datasheet, General Product Information, Approvals, Distributor-Stock-Check, Accessories, Detailed request for product

Technical Data

Ratings IEC	16A / 250VAC; 50Hz
Ratings UL/CSA	20 A / 250 VAC; 60 Hz
Dielectric Strength	> 6 kVAC between L-N > 4 kVAC between L/N-PE
	(1 min/50 Hz)
Allowable Operation Temperature	-25 °C to 155 °C
IP-Protection	front side IP20 acc. to IEC 60529
Protection against electric shock	Suitable for appliances with protection class I acc. to IEC 61140
Terminal	Solder / Quick Connect / Screw Terminals
Panel Thickness S	Screw-on mounting: max 12 mm Mounting screw torque max 0.5 Nm Snap-in version: 1/1.5/2/2.5/3 mm
Material: Housing	PA, black, UL 94V-0

Appliance inlet/-outlet	C22 acc. to IEC 60320-1 UL 60320-1, CSA C22.2 no. 60320-1
	(for hot conditions) pin-temperature 155 °C, 16A, Protection Class I

Approvals and Compliances

Detailed information on product approvals, code requirements, usage instructions and detailed test conditions can be looked up in Details about Approvals

SCHURTER products are designed for use in industrial environments. They have approvals from independent testing bodies according to national and international standards. Products with specific characteristics and requirements such as required in the automotive sector according to IATF 16949, medical technology according to ISO 13485 or in the aerospace industry can be offered exclusively with customer-specific, individual agreements by SCHURTER.

Approvals

The approval mark is used by the testing authorities to certify compliance with the safety requirements placed on electronic products. Approval Reference Type: 1681

Approval Logo	Certificates	Certification Body	Description
1 0	VDE Approvals	VDE	Certificate Number: 2151856.01
c FU °us	UL Approvals	UL	UR File Number: E96454
(3)	CCC Approvals	CCC	CCC Certificate Number: 2016180204002720

Product standards

Product standards that are referenced

Organization	Design	Standard	Description
<u>IEC</u>	Designed according to	IEC 60320-1	Appliance couplers for household and similar general purposes
(I)L	Designed according to	UL 60320-1	Standard for Attachment Plugs and Receptacles
CSA Group	Designed according to	CSA C22.2 no. 60320-1	General Use Receptacles, Attachment Plugs, and Similar Wiring Devices

Application standards

Application standards where the product can be used

Organization	Design	Standard	Description
<u>IEC</u>	Suitable for applications acc.	IEC/UL 62368-1	Audio/video, information and communication technology equipment - Part 1: Safety requirements
<u>IEC</u>	Suitable for applications acc.	IEC 60335-1	Safety of electrical appliances for household and similar purposes. Meets the requirements for appliances in unattended use. This includes the enhanced requirements of glow wire tests acc. to IEC 60695-2-11 or -12 & -13.

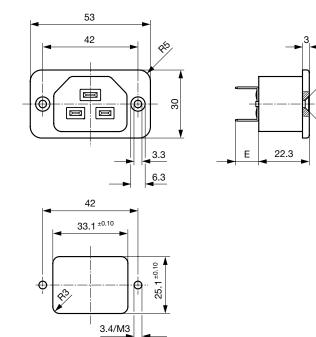
Compliances

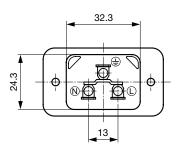
The product complies with following Guide Lines

Identification	Details	Initiator	Description
C€	CE declaration of conformity	SCHURTER AG	The CE marking declares that the product complies with the applicable requirements laid down in the harmonisation of Community legislation on its affixing in accordance with EU Regulation 765/2008.
UK CA	UKCA declaration of conformity	SCHURTER AG	The UKCA marking declares that the product complies with the applicable requirements laid down in the British Amendment of Regulation (EC) 765/2008.
RoHS	RoHS	SCHURTER AG	Directive RoHS 2011/65/EU, Amendment (EU) 2015/863
©	China RoHS	SCHURTER AG	The law SJ / T 11363-2006 (China RoHS) has been in force since 1 March 2007. It is similar to the EU directive RoHS.
REACH	REACH	SCHURTER AG	On 1 June 2007, Regulation (EC) No 1907/2006 on the Registration, Evaluation, Authorization and Restriction of Chemicals 1 (abbreviated as "REACH") entered into force.
00	White Paper Glow wire test	SCHURTER AG	Meets the requirements of IEC 60335-1 for appliances in unattended use. This includes the enhanced requirements of glow wire tests acc. to IEC 60695-2-11 or -12 &-13.

Dimensions [mm]

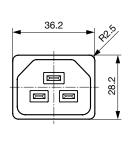
Screw-on mounting

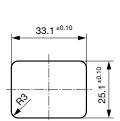


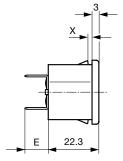


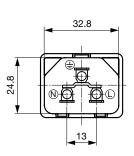
- E: Quick-connect terminals 6.3x0.8 mm: 10.3 mm
- E: Quick-connect terminals 4.8x0.8 mm: 9.3 mm
- E: Solder terminals: 5.1 mm
- E: Screw terminals: 10.3 mm

Snap-in mounting









- E: Quick-connect terminals 6.3x0.8 mm: 10.3 mm
- E: Quick-connect terminals 4.8x0.8 mm: 9.3 mm
- E: Solder terminals: 5.1 mm
- E: Screw terminals: 10.3 mm

Config. Code

1681 - H - A B C 0- D - E G

The characters are placeholders for the correspondingly keys of selections from the key tables.

1681 - H - A B C 0- D - E G = Type		Terminal Ground	Configuration key
Туре	Configuration	Blade terminal (4.8 x 0.8 mm)	8
	key	Blade terminal (6.3 x 0.8 mm)	9
protection class I	Х	screw terminal	Α
		solder terminal (L = 5.1 mm)	D
1681 - H - A B C 0- D - E G = Terminals		Symbols similar as in table A	
Terminal L	Configuration key	1681 - H - A B C 0- D - E G = Color	
Blade terminal (4.8 x 0.8 mm)	0 8	Color	Configuration key
Didue terriffica (4.0 x 0.0 mm)	0	Black	A
Blade terminal (6.3 x 0.8 mm)	9	1681 - H - A B C 0- D - E G = Style	
screw terminal	Α	Style	Configuration
solder terminal (L = 5.1 mm)	D		key
		flange with countersunk holes	1
1004 11 4 B 0 0 B E 0 T		nange with countersum noics	
1681 - H - A B C 0- D - E G = Terminals		snap-in (s=panel thickness)	4
1681 - H - A B C 0- D - E G = Terminals Terminal N	Configuration key	· ·	4
	_	snap-in (s=panel thickness)	Configuration
Terminal N	key	snap-in (s=panel thickness) 1681 - H - A B C 0- D - E G = Dimension S Dimension "S"	
Terminal N Blade terminal (4.8 x 0.8 mm)	key 8	snap-in (s=panel thickness) 1681 - H - A B C 0- D - E G = Dimension S Dimension "S"	Configuration
Terminal N Blade terminal (4.8 x 0.8 mm) Blade terminal (6.3 x 0.8 mm)	key 8 9	snap-in (s=panel thickness) 1681 - H - A B C 0- D - E G = Dimension S Dimension "S"	Configuration
Terminal N Blade terminal (4.8 x 0.8 mm) Blade terminal (6.3 x 0.8 mm) screw terminal	key 8 9 A	snap-in (s=panel thickness) 1681 - H - A B C 0- D - E G = Dimension S Dimension "S"	Configuration
Terminal N Blade terminal (4.8 x 0.8 mm) Blade terminal (6.3 x 0.8 mm) screw terminal solder terminal (L = 5.1 mm) Symbols similar as in table A	key 8 9 A	snap-in (s=panel thickness) 1681 - H - A B C 0- D - E G = Dimension S Dimension "S" 10 15	Configuration
Terminal N Blade terminal (4.8 x 0.8 mm) Blade terminal (6.3 x 0.8 mm) screw terminal solder terminal (L = 5.1 mm)	key 8 9 A	snap-in (s=panel thickness) 1681 - H - A B C 0- D - E G = Dimension S Dimension "S" 10 15 20	Configuration

All Variants

	Terminals L / N	Terminal Ground	Style	Panel Thickness s [1/10 mm]	Config. Code	Order Number	
solder	r terminal (L = 5.1 mm)	solder terminal (L = 5.1 mm)	flange with coun- tersunk holes		1681-X-DDD0-A-100-00	6173.0001	
Blade	terminal (4.8 x 0.8 mm)	Blade terminal (4.8 x 0.8 mm)	flange with coun- tersunk holes		1681-X-8880-A-100-00	6173.0002	
Blade	terminal (6.3 x 0.8 mm)	Blade terminal (6.3 x 0.8 mm)	flange with coun- tersunk holes		1681-X-9990-A-100-00	6173.0003	
	screw terminal	screw terminal	flange with coun- tersunk holes		1681-X-AAA0-A-100-00	6173.0004	
solder	r terminal (L = 5.1 mm)	solder terminal (L = 5.1 mm)	snap-in (s=panel thickness)	10	1681-X-DDD0-A-410-00	6173.0009	
solder	r terminal (L = 5.1 mm)	solder terminal (L = 5.1 mm)	snap-in (s=panel thickness)	15	1681-X-DDD0-A-415-00	6173.0010	
solder	r terminal (L = 5.1 mm)	solder terminal (L = 5.1 mm)	snap-in (s=panel thickness)	20	1681-X-DDD0-A-420-00	6173.0011	
solder	r terminal (L = 5.1 mm)	solder terminal (L = 5.1 mm)	snap-in (s=panel thickness)	25	1681-X-DDD0-A-420-00	6173.0012	
solder	terminal (L = 5.1 mm)	solder terminal (L = 5.1 mm)	snap-in (s=panel thickness)	30	1681-X-DDD0-A-430-00	6173.0013	
Blade	terminal (4.8 x 0.8 mm)	Blade terminal (4.8 x 0.8 mm)	snap-in (s=panel thickness)	10	1681-X-8880-A-410-00	6173.0014	
Blade	terminal (4.8 x 0.8 mm)	Blade terminal (4.8 x 0.8 mm)	snap-in (s=panel thickness)	15	1681-X-8880-A-415-00	6173.0015	

Terminals L / N	Terminal Ground	Style	Panel Thickness s [1/10 mm]	Config. Code	Order Number
Blade terminal (4.8 x 0.8 mm)	Blade terminal (4.8 x 0.8 mm)	snap-in (s=panel thickness)	20	1681-X-8880-A-420-00	6173.0016
Blade terminal (4.8 x 0.8 mm)	Blade terminal (4.8 x 0.8 mm)	snap-in (s=panel thickness)	25	1681-X-8880-A-425-00	6173.0017
Blade terminal (4.8 x 0.8 mm)	Blade terminal (4.8 x 0.8 mm)	snap-in (s=panel thickness)	30	1681-X-8880-A-430-00	6173.0018
Blade terminal (6.3 x 0.8 mm)	Blade terminal (6.3 x 0.8 mm)	snap-in (s=panel thickness)	10	1681-X-9990-A-410-00	6173.0019
Blade terminal (6.3 x 0.8 mm)	Blade terminal (6.3 x 0.8 mm)	snap-in (s=panel thickness)	15	1681-X-9990-A-415-00	6173.0020
Blade terminal (6.3 x 0.8 mm)	Blade terminal (6.3 x 0.8 mm)	snap-in (s=panel thickness)	20	1681-X-9990-A-420-00	6173.0021
Blade terminal (6.3 x 0.8 mm)	Blade terminal (6.3 x 0.8 mm)	snap-in (s=panel thickness)	25	1681-X-9990-A-425-00	6173.0022
Blade terminal (6.3 x 0.8 mm)	Blade terminal (6.3 x 0.8 mm)	snap-in (s=panel thickness)	30	1681-X-9990-A-430-00	6173.0023

Most Popular.

Availability for all products can be searched real-time: https://www.schurter.com/en/info-center/support-tools/stock-check-distributors

Packaging unit

50 Pcs

Mating Outlets/Connectors

Category / Description



Connector Overview complete

1658, Mounting: Power Cord, Screw clamps Connector: IEC C21	1658
1659, Mounting: Power Cord, Cable Connector: IEC C21	1659



Power Supply Cord Overview complete

Cord Sets 16 A, Europlug, 2.5 m, Connector IEC C21, H05VV-F3G1.5, black

6051.5001